

Cree® PLCC2 1 in 1 SMD LED CLM1S-WKW



PRODUCT DESCRIPTION

SMD LEDs is packaged in the industry standard package. These LEDs have high reliability performance and are designed to work under a wide range of environmental conditions.

This high reliability feature makes them ideally suited to be used under illumination application conditions.

Its wide viewing angle makes these LEDs ideally suited for channel letter, or general backlighting and illumination applications. The flat top emitting surface makes it easy for these LEDs to mate with light pipes.

FEATURES

- Size (mm):3.2 x 2.7
- Color Temperatures(K): Cool White:Min . (4600) / Typical (5500)
- Luminous Intensity (mcd) CLM1C-WKW: (355 - 1120)
- Viewing angle: 120 degree
- Lead-Free
- RoHS Compliant

APPLICATIONS

- Light Strip
- Channel Letter



ABSOLUTE MAXIMUM RATINGS $(T_A = 25^{\circ}C)$

Items	Symbol	Absolute Maximum Rating	Unit
Forward Current	$I_{_{\rm F}}$	25	mA
Peak Forward Current Note	${ m I}_{\scriptscriptstyle\sf FP}$	100	mA
Reverse Voltage	V_R	5	V
Power Dissipation	$P_{_{D}}$	100	mW
Operation Temperature	T_{opr}	-40 ~ +100	°C
Storage Temperature	T_{stg}	-40 ~ +100	°C
Junction Temperature	T _j	110	°C
Junction/Ambient	R _{THJA}	450	°C/W
Junction/Solder Point	R_{THJS}	300	°C/W

Note: Pulse width ≤ 0.1 msec, duty $\leq 1/10$.

TYPICAL ELECTRICAL & OPTICAL CHARACTERISTICS ($T_A = 25^{\circ}C$)

Characteristics	Symbol	Condition	Unit	Minimum	Typical	Maximum
Forward Voltage	V _F	$I_F = 20 \text{ mA}$	V		3.4	4.0
Reverse Current	I_R	$V_R = 5 V$	μΑ			10
Luminous Intensity	I_{V}	$I_F = 20 \text{ mA}$	mcd	355	600	
Chromaticity	X	$I_F = 20 \text{ mA}$			0.3100	
Coordinates	У	$I_F = 20 \text{ mA}$			0.3200	
50% Power Angle	201/2	$I_F = 20 \text{ mA}$	deg		120	



INTENSITY BIN LIMIT ($I_F = 20 \text{ mA}$)

Cool White

Bin Code	Min. (mcd)	Max. (mcd)
Tb	355	450
Ua	450	560
Ub	560	710
Va	710	900
Vb	900	1120

Tolerance of measurement of luminous intensity is $\pm 10\%$.

VF BIN LIMIT $(I_F = 20 \text{ mA})$

Cool White

Bin Code	Min. (V)	Max. (V)
27	2.8	3.0
28	3.0	3.2
29	3.2	3.4
2a	3.4	3.6
2b	3.6	3.8
2c	3.8	4.0

Tolerance of measurement of VF is ± 0.05 V.



COLOR BIN LIMIT ($I_F = 20 \text{ mA}$)

Cool White

Cool White					
Bin Code	Sub- bin	x	у		
		0.2545	0.2480		
		0.2633	0.2410		
	Wa	0.2545	0.2245		
		0.2450	0.2290		
		0.2633	0.2410		
	24/1	0.2720	0.2340		
	Wb	0.2640	0.2200		
1444		0.2545	0.2245		
W1		0.2545	0.2480		
)A/-	0.2640	0.2670		
	Wc	0.2720	0.2575		
		0.2633	0.2410		
		0.2633	0.2410		
	747	0.2720	0.2575		
	Wd	0.2800	0.2480		
		0.2720	0.2340		
		0.2640	0.2670		
	\\/-	0.2735	0.2860		
	We	0.2808	0.2740		
		0.2720	0.2575		
		0.2720	0.2575		
	\\/F	0.2808	0.2740		
	Wf	0.2880	0.2620		
14/2		0.2800	0.2480		
W2		0.2735	0.2860		
	Wg	0.2830	0.3050		
		0.2895	0.2905		
		0.2808	0.2740		
	Wh	0.2808	0.2740		
		0.2895	0.2905		
		0.2960	0.2760		
		0.2880	0.2620		

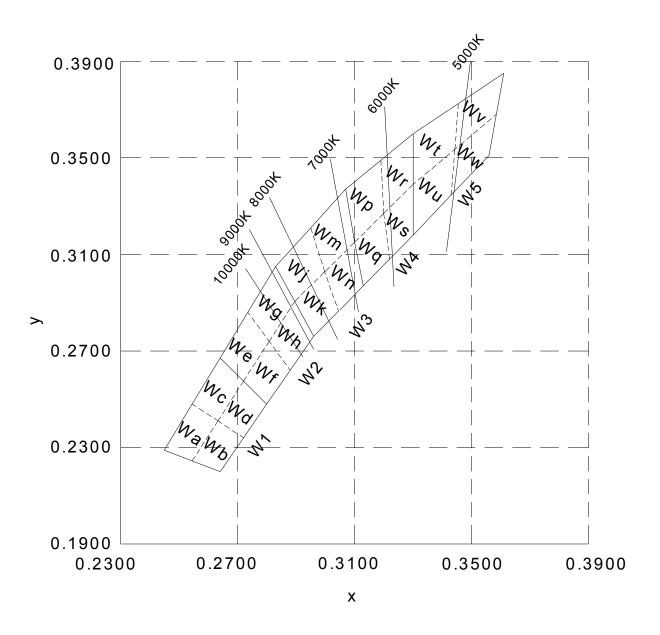
Bin Code	Sub- bin	х	У		
		0.2830	0.3050		
	\A/=	0.2950	0.3210		
	Wj	0.2998	0.3028		
		0.2895	0.2905		
		0.2895	0.2905		
	Wk	0.2998	0.3028		
	VVK	0.3045	0.2865		
W3		0.2960	0.2760		
WS		0.2950	0.3210		
	Wm	0.3070	0.3370		
	VVIII	0.3100	0.3150		
		0.2998	0.3028		
		0.2998	0.3028		
	Wn	0.3100	0.3150		
	VVII	0.3130	0.2970		
		0.3045	0.2865		
		0.3070	0.3370		
	Wp	0.3185	0.3485		
	VVP	0.3200	0.3270		
		0.3100	0.3150		
		0.3100	0.3150		
	Wa	0.3200	0.3270		
	vvq	0.3215	0.3075		
W4		0.3130	0.2970		
***		0.3185	0.3485		
	Wr	0.3300	0.3600		
	***	0.3300	0.3390		
		0.3200	0.3270		
		0.3200	0.3270		
	Ws	0.3300	0.3390		
		0.3300	0.3180		
		0.3215	0.3075		

Bin Code	Sub- bin	х	у
	Wt	0.3300	0.3600
		0.3455	0.3725
		0.3443	0.3535
		0.3300	0.3390
	Wu	0.3300	0.3390
		0.3443	0.3535
		0.3430	0.3345
W5		0.3300	0.3180
VVJ	Wv	0.3455	0.3725
		0.3610	0.3850
		0.3585	0.3680
		0.3443	0.3535
	Ww	0.3443	0.3535
		0.3585	0.3680
		0.3560	0.3510
		0.3430	0.3345

Tolerance of measurement of the color coordinates is ± 0.01 .



CIE CHROMATICITY DIAGRAM





ORDER CODE TABLE*

	Color	Kit Number	Viewing Angle	Luminous Intensity (mcd)		Color Bin Code
1	55.5.			Min.	Max.	
	Cool white	CLM1S-WKW-CTbVb153	120	355	1120	W1,W2,W3,W4,W5

Notes:

- 1. The above kit numbers represent order codes that include multiple intensity-bin and color-bin codes. Only one intensity-bin code and one color-bin code will be shipped on each bulk. Single intensity-bin code and single color-bin codes will not be orderable.
- 2. Please refer to the "Cree LED Lamp Reliability Test Standards" document for reliability test conditions.
- 3. Please refer to the "Cree LED Lamp Soldering & Handling" document for information about how to use this LED product safely.



GRAPHS

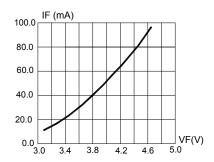


FIG.1 FORWARD CURRENT VS. FORWARD VOLTAGE.

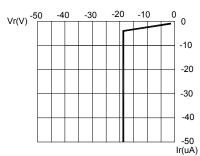


FIG.3 REVERSE CURRENT VS. REVERSE VOLTAGE.

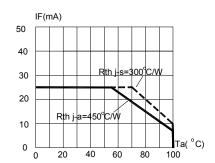


FIG.5 MAXIMUM FORWARD DC CURRENT VS AMBIENT TEMPERATURE (Tjmax=110 $^{\circ}$ C)

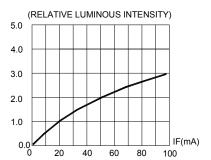


FIG.2 RELATIVE LUMINOUS INTENSITY VS. FORWARD CURRENT

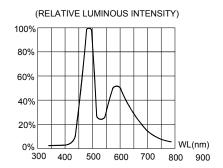


FIG.4 RELATIVE LUMINOUS INTENSITY VS.

WAVELENGTH.

50% Power Angle: 120 (RELATIVE LUMINOUS INTENSITY)

1.0

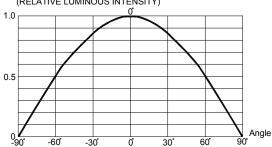


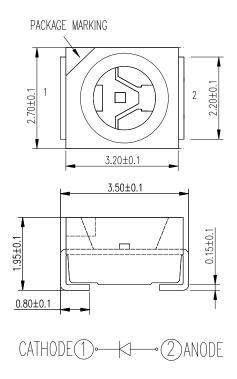
FIG.6 FAR FIELD PATTERN

The above data are collected from statistical figures that do not necessarily correspond to the actual parameters of each single LED. Hence, these data will be changed without further notice.



MECHANICAL DIMENSIONS

All dimensions are in mm.



NOTES

RoHS Compliance

The levels of environmentally sensitive, persistent biologically toxic (PBT), persistent organic pollutants (POP), or otherwise restricted materials in this product are below the maximum concentration values (also referred to as the threshold limits) permitted for such substances, or are used in an exempted application, in accordance with EU Directive 2002/95/EC on the restriction of the use of certain hazardous substances in electrical and electronic equipment (RoHS), as amended through April 21, 2006.

Vision Advisory Claim

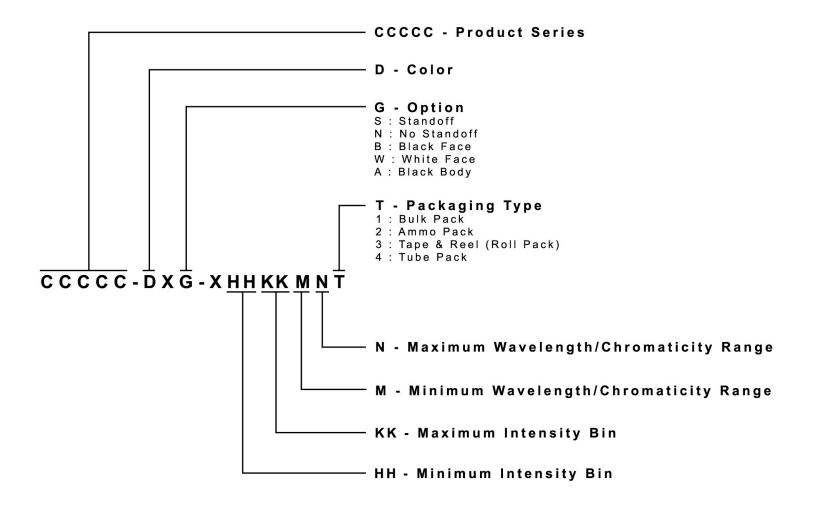
Users should be cautioned not to stare at the light of this LED product. The bright light can damage the eye.



KIT NUMBER SYSTEM

Cree LED lamps are tested and sorted into performance bins. A bin is specified by ranges of color, forward voltage, and brightness. Sorted LEDs are packaged for shipping in various convenient options. Please refer to the "Cree LED Lamp Packaging Standard" document for more information about shipping and packaging options.

Cree LEDs are sold by order codes in combinations of bins called kits. Order codes are configured in the following manner:





PACKAGING

- The boxes are not water resistant and they must be kept away from water and moisture.
- The LEDs are packed in cardboard boxes after packaging in normal or anti-electrostatic bags.
- Cardboard boxes will be used to protect the LEDs from mechanical shocks during transportation.
- The reel pack is applied in SMD LED.
- Max 2000 pcs per reel.

